Premier Farnell Wireframe Document



Title	3.2.28 My Account BOM Verify Items Page		
Author	James Lofton	Last Modified Date	2014-07-15
Version	1.3	Status	approved
Approved By	Ben S	Date	2014-07-15

Document history

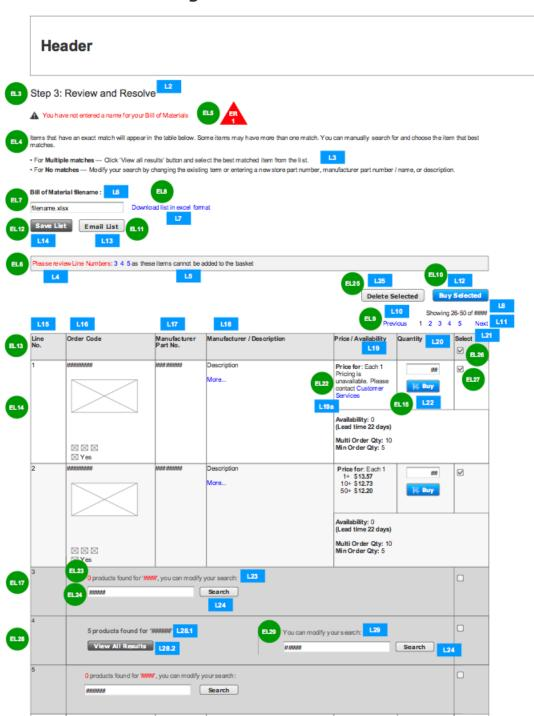
Version	Date	Change #	Description of changes made
0.1	2011-06-24	n/a	Working copy for information
0.2	2011-06-30	n/a	Update from Stakeholder Review
0.3	2011-11-24	n/a	Updated pagination keys
1.0	2011-07-15	n/a	Baseline Version
1.1	2012-02-02	1	Table Header Changes
1.2	2012-08-31	2	Added price unavailable message EL18/L19a
1.3	2014-07-09	3	Added Multiple products found text and button EL28/L28.1,L28.2
			Added ability to cherry pick items to add to basket/cart or delete from list EL25/EL27
			Updated 0 results text and changed link to button EL23,EL24/L24

Contents

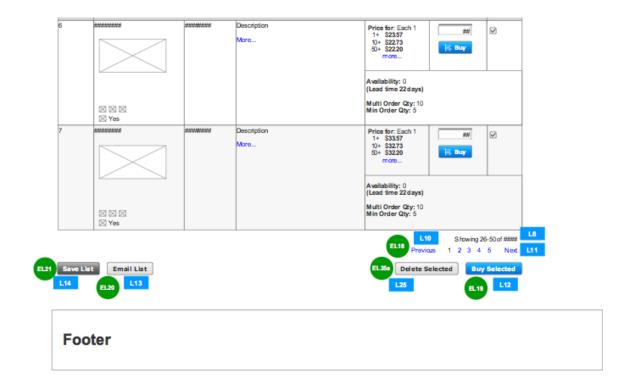
Wireframe - Main Page	2
Wireframe - Delete warning overlay	
Language Elements	
Error messages	
Page Elements	5
References and Related User Stories	9
Issues and Risks	



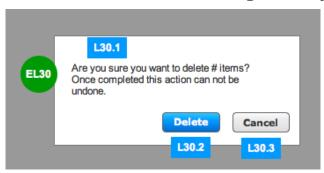
Wireframe - Main Page







Wireframe - Delete warning overlay



Language Elements

Language ID	Wireframe Text	Properties KEY	Properties File
L1	My Account	MA_MYACCOUNT	storetext
	[not used in this wireframe as it is part of the section navigation menu]		
L2	Step 3: Review and Resolve Items Found	PF_BOM_UPLOAD_BOM_VERIFY_ITEMS	Storetext



L3	Thomas Abad bases an	DE DOM VEDTEY MATCHED CRECTETED	Chamatant
L3	Items that have an exact match will	PF_BOM_VERIFY_MATCHED_SPECIFIED	Storetext
	appear in the table		
	below. Some items		
	may have more		
	than one match. You can manually		
	search for and		
	choose the item		
	that best matches.		
			
	For		
	Multiple matches </th <th></th> <th></th>		
	strong> — Click		
	'View all results'		
	button and select		
	the best matched item from the		
	list.		
	For		
	No matches </th <th></th> <th></th>		
	strong> — Modify your search by		
	changing the		
	existing term or		
	entering a new		
	store part number,		
	manufacturer part number / name, or		
	description.		
L4	Please review Line	PF_BOM_REVIEW_LINE_NUMBERS	Storetext
	Numbers		
L5	as these items	PF_BOM_AS_CANNOT_BE_ADDED	Storetext
	cannot be added to the basket		
L6	Bill of Materials	PF BOM BOM NAME	Storetext
	Name		J. G.
L7	Download list in	PF_BOM_DOWNLOAD_FILE	Storetext
1.0	excel format	DE DACINATION CHOMING	Chauchant
L8	Showing <#> - <#> of	PF_PAGINATION_SHOWING	Storetext
	<######*>		
L9		no longer required	Storetext
L10	Previous	PF_PREVIOUS	Storetext
L11	Next	PF_NEXT	Storetext
L12	Buy Selected	PF_BOM_BUY_ALL	Storetext
L13	Email List	PF_BOM_EMAIL	Storetext
L14	Save List	PF_BOM_SAVE	Storetext
L15	Line Number	PF_BOM_LINE_NUMBER	Storetext
L16	Order Code	PF_BOM_FARNELL_PART_NUMBER	Storetext
L17	Manufacturer part	PF_BOM_MAN_PART_NUMBER	Storetext
	Number		



L18	Manufacturer Name & Description	PF_BOM_MFNAME_DESCRIPTION	Storetext
L19	Price / Avail.	PF_BOM_PRICE_AVAIL	Storetext
L19a	Pricing is unavailable. Please {0:Contact Customer Services}	PF_GPL_PRICING_UNAVAILABLE	STORETEXT
L20	Qty	PF_BOM_QTY	Storetext
L21	Select	PF_BOM_SELECT_HEADING	Storetext
L22	Buy	PF_BOM_BUY	Storetext
L23	O products were found for '<####">', you can modify your search:	PF_BOM_NO_EXACT_MATCHES	Storetext
L24	Search	PF_BOM_SEARCH_PART	Storetext
L25	Delete Selected	PF_BOM_DELETE_SELECTED	Storetext
L26		not used	
L27		not used	
L28.1	<pre><#> products were found for '<####>'</pre>	PF_BOM_MULTIPLE_MATCH	Storetext
L28.2	View All Results	PF_BOM_MULTIPLE_MATCH_BTN	Storetext
L29	You can modify your search	PF_BOM_MODIFY SEARCH_2	Storetext
L30.1	Are you sure you want to delete <#> items? Once completed this action can not be undone.	PF_BOM_DELETE_WARNING	Storetext
L30.2	Delete	PF_BOM_DELETE_WARNING_DELETE	Storetext
L30.3	Cancel	PF_BOM_DELETE_WARNING_CANCEL	Storetext

Error messages

Error ID	Error Text	Properties KEY	Properties File
ER1	You have not entered a name for your Bill of Materials.	PF_BOM_ERROR_EMPTY_NAME	storeErrorMessages

Page Elements

Element ID	Element Description
EL1	Title [not used in this wireframe]
EL2	My Account Navigation [removed from page]
EL3	Heading
	The heading is initially taken from the uploaded filename. This can be updated and saved by the user.
EL4	Instructions
EL5	Error Messages



Element ID	Element Description
EL6	Please review Line Numbers
	Only appears if the website is unable to match certain items uploaded. Numbers are anchor links to the Line Numbers in question.
EL7	Enter name for Bill of Materials#
	Label and text input
EL8	Download .xls
FI O	Link to download the BOM as an Excel file. If no name has been entered, the user's operating system will choose a name (typically "untitled").
EL9	Pagination controls
	Paging is only displayed if more than 25 products in the BOM. The currently displayed range of products is always shown, as well as the total number of products available. Previous link is shown if not on the first page. Next link is shown if not on the last page. 5 specific page links are shown (the current page is not a link).
EL10	Buy Selected
	Click to add only selected and matched products to basket.
	If any unmatched items are selected, they will not be added to basket. Items that are unmatched will display an error message in the basket/cart (current existing basket/cart functionality).
	If no items are selected, button is disabled.
EL11	Email
	Launches pop-up allowing user to send the list via email. See 3.2.30 My Account Email BOM
EL12	Save
	Saves BOM (including any changes made) to the list of BOMs. Cannot be saved unless a BOM name has been entered – triggers error message.
EL13	Column headings
EL14	Product Listing row
	Lists product details for matched products. The exact display of the product details is subject to product listing defined for BOM results.
	This includes: Image, store order code, mfg part number, short description, first 3 tiers of pricing, availability and lead time, & ROHS icon. Refer to other document for details. Note: UOM is being added to pricing column.
	There is a column with a Qty field and Buy button which can be used to add a specific item to the basket/cart.
	There is a checkbox which is selected/checked by default for matched items. Users can then press the Buy Selected (EL10) or Delete Selected (EL25) buttons to perform corresponding actions on selected items.
EL15	Quantity input
	The quantity specified in the BOm is initially displayed here. It can be adjusted and saved as part of the BOM, or the quantity can be adjusted before clicking the Buy button, which will add the specified quantity of this item to the basket.
EL16	Delete link
	Click to remove the product from the BOM. This will cause all subsequent Line Numbers to update, including those identified in EL6. [Removed - replaced by checkbox (EL27) and Delete Selected button (EL25)]



Element ID	Element Description
EL17	Unmatched Item row
	If an item cannot be identified from the information in the BOM upload then the item is represented here pre-populated with the specified term used for the search. The table columns are merged except for the row number and the select checkbox column.
	A message indicating that 0 matches were found and a field with the search value prefilled from the upload along with a button to search allows the user to modify their search term. See wireframe 3.2.29 MyAccount BOM Search Results.
	The select checkbox is unselected/unchecked by default. Selecting the checkbox will allow the user to then press the Buy Selected (EL10) or Delete Selected (EL25) buttons to perform corresponding actions on selected items.
	Adding an unresolved item to the basket/cart will result in an error message on the cart/basket page for those items (current existing basket/cart functionality).
EL18	Secondary Pagination Controls
EL19	Same functionality as EL9 Secondary Buy Selected button
EL19	
EL20	Same functionality as EL10 Secondary Email button
	Same functionality as EL1
EL21	Secondary Save button
	Same functionality as EL2
EL22	Customer Services
	Links to content managed page. Displayed if no price set up for the item.
EL23	Not used
EL24	Not used
EL25	Delete Selected Button
	When pressed, opens warning message overlay and allows user to cancel action or to confirm delete process for items that are selected. Refer to EL30 for full description of function.
EL25a	If no items are selected, Delete Selected button is disabled.
LLZJa	Delete Selected Button copy
EL26	Copy of EL25 Master Select Checkbox
	Toggles to select or unselect all checkboxes based on setting of Master.
	Default for Master is to be checked, with matched items also checked,
	however multiple-match and unmatched items are default unchecked for initial page load (See EL17 & EL28).
	Checking this box, will check all rows with checkboxes. Selecting all rows regardless of whether they are matched, multiple-match, or unmatched items (no distinction is made).
FI 27	Unchecking this box, unchecks all rows with checkboxes. Unselecting all rows regardless of whether they are matched, multiple-match, or unmatched items.
EL27	Select checkbox
	When the checkbox for specified row is checked and Buy selected button (EL10) is clicked, the selected items will be added to the basket along with all others that have this box checked
	If Delete selected button (EL25) is clicked then the warning message overlay is displayed (See EL30 for description).





Element ID	Element Description
EL28	Multiple Match Row
	Items that have multiple matches will display a message with the number of how many matches (L28.1) & a "View All Results" button (L28.2). The row columns will be merged except for the row number and select column.
	Pressing button L28.2 will take user to search results page (3.2.29) and displays the number of results that matched.
	A second section will allow the user to modify the search term as defined for Unmatched rows in EL17. The L29 text label is modified for this purpose.
	The select checkbox is unselected/unchecked by default. Selecting the checkbox will allow the user to then press the Buy Selected (EL10) or Delete Selected (EL25) buttons to perform corresponding actions on selected items.
EL29	Adding an unresolved item to the basket/cart will result in an error message on the cart/basket page for those items. (This is existing functionality) Search Part Number
LLZ9	
	User may choose to search for modified term instead of viewing multiple matches. Function is same as EL17.
	Field should be pre-populated with term used for search.
EL30	Delete Overlay Warning Confirmation
	Appears when user presses the "Delete Selected" (EL25) button with items selected.
	Warns user by way of overlay before deleting action is processed and irrevocable.
	Pressing Delete button here will complete the delete action on all selected items.
	Pressing Cancel will close the overlay and not delete any items.
	If no items are selected the button is disabled



References and Related User Stories

Ref#	Description
1	
2	

Issues and Risks

Ref#	Description	Owner	Resolved
1			